



PTI-AU-15-3991-2021-11-01-001 MAR-03003, Vers. 1

Only for distribution in the Commonwealth of Australia

Patient information TrabecuLink Femoral Cones

Dear Patient,

this document contains important information about your implant(s). Please, keep this document together with the implant card for future reference.

1. Implant Identification

For information about implant identification, e. g. implant name, implant model, batch and serial number, please refer to the attached label(s) in this document. If no label(s) is (are) attached to this document, ask your physician for completion.

2. Implant Material

For information about the implant materials please refer to the attached label(s) in this document. If no label(s) is (are) attached to this document, ask your physician for completion.

3. CMR Substances

Some system components may contain cobalt as an alloy ingredient in a concentration above 0.1 % weight by weight.

Cobalt is listed as a CMR (carcinogenic, mutagenic and toxic to reproduction) substance.

The Hazard Class and Category Code(s) for cobalt are:

- Carc. 1B

For identification of the affected components please refer to the attached label(s) in this document.

4. Patient Group

The patient group for our medical device is made up of adult, anesthetized patients of any ethnic origin and of any gender, in whom one or more of the described indications are present and who are not considered unsuitable on the grounds of the listed contraindications.

Waldemar Link GmbH & Co. KG and/or other corporate affiliated entities own, use or have applied for the following trademarks in many jurisdictions:

LINK, BiMobile, SP II, Model Lubinus, E-Dur, EndoDur, T.O.P. II, BetaCup, CombiCup PF, CombiCup SC, CombiCup R, MobileLink, C.F.P., LCU, SP-CL, LCP, MIT-H, Endo-Model, Endo-Model SL, MP, MEGASYSTEM-C, GEMINI SL, SPAR-K, LCK, HX, TiCaP, X-LINKed, PorAg, LINK PorEx, BiPorEx, PorEx-Z, TrabecuLink, Tilastan, customLink, RescueSleeve, VACUCAST.

Other trademarks and trade names may be used in this document to refer to either the entities claiming the marks and/or names or their products and are the property of their respective owners.

Waldemar Link GmbH & Co. KG



5. Intended Use

The non-active, surgically-invasive implantable TrabecuLink Femoral Cones manufactured by Waldemar Link GmbH & Co. KG are intended for long-term replacement of the femoral side to stabilize the femoral bone structure in a joint replacement of the knee in the human body. The TrabecuLink Femoral Cones must be combined with the Endo Model knee family according to released combinations. The Trabecu-Link Femoral Cones can be used with full-grown, anesthetized patients of any ethnic origin and sex. The TrabecuLink Femoral Cones are implanted without cement.

The implants may only be used and operated in an aseptic medical environment by persons who have the required training, knowledge and experience in the orthopedic and surgical field. The implants are supplied in sterile condition individually packed as single-use products.

6. System Description

The purpose of the TrabecuLink Femoral Cones is to provide support in cases of minor to moderate bone loss, with the objective of stabilization in the distal femur.

They are produced in an additive manufacturing process and provide a 3-dimensional TrabecuLink structure. The TrabecuLink Femoral Cones are combinable with the entire Endo Model knee family. Their intended use is to stabilize the femoral bone structure in a joint replacement.

- 7. Implant-related risks and side effects
- Intraoperative fractures
- Periprosthetic infection
- · Allergic reactions to implant components and / or abraded particles
- Drop in blood pressure following application of bone cement
- Implant fractures / ceramic material fractures
- Implant loosening or subsidence
- Implant malpositioning / misalignment
- Reduced range of motion
- Luxation of joint components
- Discrepancies in the lengths of the extremities
- Premature wear and tear reoperation
- Postoperative pain, e.g. thigh pain
- Implant protrusion / erosion (e.g. in the case of the acetabular components)



8. Implant Lifetime

The lifetime of our implants is limited in principle and is determined by individual factors such as, for example, body weight and the level of activity of the patient, as well as by the quality and professional execution of the implantation. Based on these individual influencing factors, Waldemar Link defines the overall average lifetime of an implant based on its survival rate (i.e. the proportion of functional implants after a certain period of time starting from the time of implantation). According to the results of the tests performed, the survival rate of our implants corresponds to the general state of the art at the time of approval of the implants.

Loosening is the main reason for having to replace an endoprosthesis or part of it with a revision endoprosthesis. Only rarely does a severe bacterial infection of the tissue around the endoprosthesis lead to the need for a revision surgery.

In particular, age-related bone loss and physical overload can be the cause of loosening of the endoprosthesis. Excessive body weight can also reduce the lifetime of an endoprosthesis. If necessary, the complete knee joint can be replaced in a second operation.

Immediately contact your physican if the following symptoms occure:

- · Pain and unsteadiness when walking and standing
- Changes in bow-leg or x-leg position

9. Precautions and measures before surgery

- You and your physician decide upon the date of surgery. You also discuss which clinic you wish to go to and where rehabilitation is to take place.
- Tell your physician about any medication you are taking, including over-the-counter products.
- Your physician should also be informed about any other illnesses, e.g., allergies.
- Tell your physician about any infections, particularly in the mouth, nose and throat, and also any problems with your teeth, skin and nails.
- Ask your physician for a schedule for periodically check-ups after the surgery.
- Build up your muscles, go to gait training to improve your walking ability and, if necessary, lose weight prior to the operation. This will create the optimal conditions for your new joint prosthesis.
- Remove any trip hazards from your home, for example, carpet edges.

10. Precautions and measures after surgery

- Attend all your check-ups and consult your physician immediately in the event of any problems.
- Avoid heavy physical work.
- Use a rucksack to go shopping as this is an easier way to carry heavy loads.
- Do appropriate exercise regularly to keep your muscles strong. Suitable sports include cycling, gymnastics, hiking and swimming. Ideally, you should choose a sport at which you are already good. Low-impact exercise involving steady and rhythmic movements is ideal. As a rule, competitive sports are not recommended with an artificial knee joint. Avoid all high-impact sports which involve abrupt changes in direction, e.g., jogging, football, tennis and horse riding. To be on the safe side, talk to your physician if you are in any doubt about a sport.
- Consult a physician immediately if you experience any problems.



11. Interaction of the implants with other equipment

11.1 Notes on MRI and CT Examination Procedures

Our implants were not evaluated for safety and compatibility for MRI and CT examination procedures.

In the case of our metallic implants and implant components, MRI examinations pose potential risks to the patient due to possible heating and migration of the implants or implant components.

Likewise, there is a potential risk of artifact formation in MRI and CT examinations of our metallic implants and implant components.

The probability of occurrence and the extent of the potential risks mentioned depend on the type of device used, its device parameters and the sequences used.

Always follow the instructions in the operating instructions of the manufacturer of the device used for the imaging.

The selection of the imaging examination procedure and the assessment of possible side effects is the responsibility of the examining physician.

The examining physician must take into account the individual condition of the patient and other diagnostic methods.

11.2 Interaction with metal detectors

Metal detectors at the security check (e.g. at the airport) may detect implants made of metal. To avoid possible inconvenience and waiting times, we recommend that you carry your implant card with you.

12. Complaints about our products

All complaints must be addressed to Waldemar Link GmbH & Co. KG at: complaint@linkhh.de.

In the event of a complaint, the name or reference number of the corresponding component should be specified with the serial number (SN) or the lot number (LOT), your name, and your contact address. The reason for the complaint should be given in brief.

13. Report of serious incidents

Any serious incident that occurs in relation to the device should be reported to the manufacturer and to the Therapeutic Goods Administration.

Waldemar Link GmbH & Co. KG complaint@linkhh.de

and

Therapeutic Goods Administration. https://www.tga.gov.au

Waldemar Link GmbH & Co. KG




Legend of label symbols and descriptions			Date of manufacture/sterilisation (YYYY-MM or YYYY-MM-DD)
	Manufacturer	\sum	Use by date (YYYY-MM or YYYY-MM-DD)
	Observe the enclosed instructions for use		Caution, fragile
ĺ	Consult instructions for use		Store in a dry place
(2)	Single-use device, not for reuse		Do not use if packaging is damaged
STERILE R	Sterilisation by radiation		Contains hazardous substances
STERILEEO	Sterilized using Ethylene Oxide		Health care centre or doctor
	Sterilized using steam or dry heat	31	Date of implantation
Qty.	Number of units in the package		Patient information website
NON	Non-sterile	UDI	UDI Number
×	Store in a place protected from sunlight	MAT	Material Number
REF	Article number	n ?	Person identification
SN LOT	Serial or batch number	\bigcirc	Sterile barrier system with additional inner covering
MD	Medical Device	e Break	Do not use if the packaging (Sterile Barrier System) is damaged and check the instructions for use
ONR	Order number	CE	Product meets the applicable requirements, which are regulated in the EU harmonization legislation for the affixing of the CE marking

Waldemar Link GmbH & Co. KG



Implant Labels

If no label(s) is (are) attached here, ask your physician for completion. The number of labels depends on the number of implants.








Implant Labels

If no label(s) is (are) attached here, ask your physician for completion. The number of labels depends on the number of implants.




Waldemar Link GmbH & Co. KG Barkhausenweg 10 · 22339 Hamburg, Germany www.linkorthopaedics.com



Implant Labels

If no label(s) is (are) attached here, ask your physician for completion. The number of labels depends on the number of implants.



Waldemar Link GmbH & Co. KG